







Temperature protectors of the R series are high performance miniature bimetal switches which can be used in a wide range of applications and different devices. They are specifically designed for the use in electrical windings what makes them the ideal choice for the protection of motors, transformers and chokes when an automatic reset is not wanted. Protectors of this current sensitive series sense the temperature of the protected device, but also respond to the self heating of the current carrying bimetal disc. This PCB application characteristic significantly reduces temperature overswing- by integrated THT and SMD terminals ing, if the switch is used in the windings main current circuit. The contacts open in a snap action when reaching the by symmetrical design cut off temperature. The electrical self-hold ist guaranteed by a heating element mounted parallel to the switching mechanism. A reset of the switch is only possible by disconnecting the device from the power supply. Numerous customizations extend the spectrum of applications.

Customer specific solutions

Our creative R&D team turns your ideas into innovative products. Please contact us.

Secure self-holding

by integrated PTC heating element

Highest pressure resistance

by ideally domed housing and mechanically decoupled switching mechanism

Thermally solid connections

by welded wire connections

Constant dimensions

by front side mounted wires for all wire cross sections

Position-independent use

Electromagnetic shielding

by ferromagnetic housing

Constant resistance

by optimal contact material, high contact pressure and sliding contacting

Consistent high quality level

by fully automated production with integrated monitoring









TMC product range overview

Temperature limiter:

Product design	Feature	Application	Series
	automatic reset	up to 250 mA	F
	automatic reset	up to 6,3 A	С
	automatic reset	up to 16 A	G
	selfhold	up to 10 A	R
	normally open	up to 1 A	0

Temperature sensors:

Product design	Version	Features	Series
	PTC	sudden change of resistance	М
	PT1000 NTC	consistent dimensions	S
	Platinum sensor	extremely precise	PT

TMC Sensortechnik GmbH, Westliche Gewerbestraße 3, D-75015 Bretten Phone +49 (0) 72 52/9431 - 0, Fax +49 (0) 72 52/9431 - 31, www.tmc.eu

Authorized to represent: Bruno Gengenbach, Jens Radbruch Companies register: HRB240551

VAT ID: DE174308309 Tax No: 30045/35304

Subject to change without notice. Errors and omissions excepted. No liability for improper use of the products or violation of third-party rights. With publication of this data sheet all previous versions are invalid. Edition 09/16



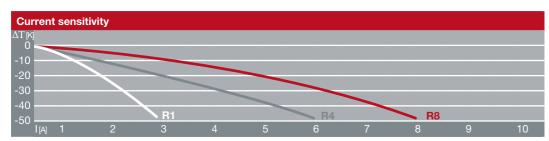
Temperature limiter R series Technical specifications



Specifications

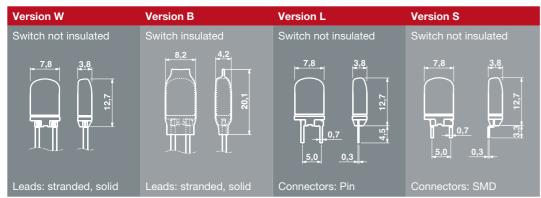
Туре	R1	R4	R8
Contact version	Normally closed (nc), snap action		
Cycles	1.000 cycles		
AC cos φ = 1,0	6,3 A/250 V	6,3 A/250 V	10 A/250 V
Recommended max. nominal current	1,6 A	2,5 A	5,0 A
Current sensitivity	high	medium	low
Nominal switching temperature (NST)	in 5 K steps		
Standard	50 °C 160 °C**		
Approved	50 °C 160 °C	50 °C 160 °C	70 °C 160 °C
NST tolerance	± 5 K (code letter B)**		
Reset temperature (RST)	> 35 °C and < 80 °C		
Electrical self hold	until -20 °C in calm air		
Resistance	$<$ 150 m Ω	$<$ 50 m Ω	$<$ 50 m Ω
Contact bouncing time	< 1 ms		
Pressure resistance	> 600 N*		
Dielectric strength	2 kV		
Ambient temperature	T180		
Protection level	IP00**		
Protection class	Suitable for use in devices of class 1 & II		
Principle of operation at degree of	Type B: clean		
contamination	Type C: normal		

^{*} TMC measurement ** different values on request



Depends on thermal coupling, wire dimensions, environmental influences.

Versions



Dimensions in mm. Resistance to vacuum impregnation on request.

Wires


Standard		
Type (Insulation)	up to 150 °C:	ISO F
	over 155 °C:	ISO H
Length		100 mm / 300 mm
Stripped length		5 mm
Cross section		0,25 mm² (C1, C4), 0,5 mm² (C8)
Operating voltage		450 V / 600 V

Alternative or UL listed wires on request.

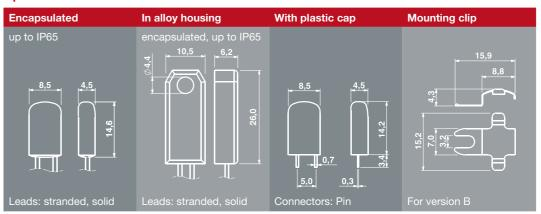
Approvals

Institute	Standard	Number
VDE	EN60730	40024298
		40024280
UL	UL60730	E173279
CQC	GB14536	09002028350
		09002028346

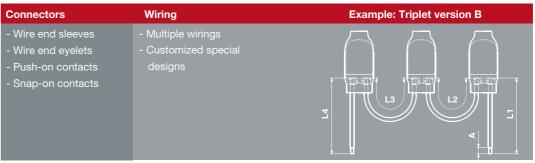
Ordering example for standard version



Options



Dimensions in mm. Further options on request.



Please contact us for customer specific solutions.